

HSW00751

DIN Rail

Made in Germany

75 Watts Power Supply -20...+70°C 85..265Vac Input Voltage

Short Specification:

- Metal housing
- Up to 90% efficiency
- -20°C...+60°C full output power
- Hold up time >30ms
- Free air convection
- Galvanic insulated
- · Continuous short circuit protected
- Overload & low voltage protected
- Open Circuit Proof

- Soft start & auto-recovery EMI/EMS EN61000-6-2,3, EN55022 class B
- PFC: EN61000-3-2 class A
- IEC(EN)60950-1
- Series & parallel operation
- DIN Rail 35mm
- Screw terminals AWG23...AWG13
- 24 hours burn in test
- · High reliability, shock & vibration resistant

Reliable standard power supply with extended life time

Models	Voltage	Current
HSW00751.05T	5V	7.5A
HSW00751.09T	9V	7.6A
HSW00751.12T	12V	5.0A
HSW00751.15T	15V	5.0A
HSW00751.24T	24V	3.2A











AC Input Range	85132Vac / 184.	265Vac, 4763Hz	z, 110375Vdc					
AC Nominal Input	115Vac <1.6A / 230Vac <0.8A							
Model Name	HSW00751.05T	HSW00751.09T	HSW00751.12T	HSW00751.15T	HSW00751.24T			
Nominal Voltage	5V	9V	12V	15V	24V			
Nominal Current	7.5A	7.6A	6.0A	5.0A	3.2A			
Power Boost 60s	9.0A	9.1A	7.2A	6.0A	3.8A			
Voltage Set Range	4,95,5V	8,69,9V	11,413,2V	14,316,5V	22,528,5V			
Ripple 230Vac/20MHz	15mVpp	15mVpp	20mVpp	20mVpp	50mVpp			
Sense (load line compensation)	200mV max.	not available	not available	not available	not available			
Power	75W continuous							
Operation Failure Relay		et isolated up to 60	/dc					
Factory Adjust. Tolerance V _{out}	± 1%	or isolated up to oo	vuc					
Load regulation	< ± 0.5% 10-100%	100-10%						
Response to Load Change	<1ms 10-100%, 10	,						
Short Circuit Protection	Continuous	JU-10 /6						
Open Circuit Proof	Continuous							
Efficiency	90% typical at 85°	% load						
Load Protection	1,2x I _{rated} with auto							
Voltage Protection	,							
Hold Up Time		140% of U _{out} with auto recovery						
Inrush Current	> 40ms 230Vac							
MCB (Circuit Breaker)	< 32A (230Vac) with NTC inside							
,	13A type-B / 6kA recommended							
Softstart	50ms typical							
Cooling	Natural convection							
Derating		+60°C+70°C 2.5%/°C						
Ambient Temperature	- 20°C+70°C							
Storage Temperature	- 40°C+85°C	/ ENG4000 0 0						
EMI	EN55022 class B	/ EN61000-3-2						
EMS	EN61000-6-2,3							
Safety	EN60950-1, EN60							
Safety class 1(A)	VDE0805, VDE010							
Isolation Paths		distance & clearand	ce paths					
Input to Output Isolation	3000Vac							
Input to Case Isolation	2000Vac							
Output to Case	500Vdc							
MTBF EN61209	500.000h							
MTTF EN61209.SN29500	140.182h @ 40°C							
Environment	Humidity 90% non-condensing @ 25°C, climate class. 3k3, pollution rate II							
Altitude Operations	3000m NN / 9842 ft. above sea level							
Dimensions (HxWxD)	102x50x96mm							
ROHS	2011/65/EG confirmed							
REACH	EG No. 1907/2006 confirmed							
Weight	300g							
Connectors Option (AC & DC)	Spring-type terminal with cable protection 0,252.5mm ² 2313AWG according with IEC/EN60664-1, IEC/EN61984. Use copper conductors only. Tightening torque for the optional terminal connectors is 0.5 - 0.6 Nm / 4.5 - 5.3 lbf-in, strip 4.5mm							



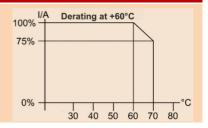
Technical Concept

The Camtec HSW series is a high precision switch mode power supply for an upscale demand. The unit is voltage adjustable. It is engineered and manufactured by CAMTEC in Germany. The power supply provides a low ripplenoise, a precise load-regulation and high efficiency up to 90%. High-end long-life capacitors guarantee an extended hold-up-time and an extraordinary lifetime of the power supply. The circuit design starts complex loads. The internal control circuit manages illegal operating conditions to prevent your system from damages. The HSW series features active high input transients with suppressor diodes, X2-capacitors and varistors. All inputs, outputs and feature connections are galvanic isolated. The design rules set value on extended interference immunity and safety. The unit is designed in accordance to the EN60950-1 and the EMC-compatibility to EN55022. Our engineering design is made in accordance to the CSA/UL60950-1 and the IEEE CB scheme rules.

Overtemperature, Over Voltage Protection & Derating

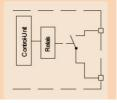
OT Over Temperature The maximum ambient temperature is +70°C. There is no temperature protection inside the power supply. The head room for the product is high.

OVP Over Voltage Protection Exceeding the OVP results into ticker mode. Resuming the failure causes automatic restart into normal operation.



DC-OK (Power Good Relay)

The DC ok relay indicates if the output voltage is low. The contact is galvanic insulated to the AC input and the DC output connections. The isolation covers the overall adjustment range of the HSW00751 series up to 60Vdc. If the DC voltage is ok the relay is closed. If the power supply unit is in false operation the relay is open. The power good relay is available for all the models.



Parallel Operation & Decoupling

To increase the overall power of the power supply, two or more devices of the same model with the same output voltage may be operated in parallel. To avoid any issues, make sure the cable lengths and cable cross-sections of all power supplies to the star point are identical.

The HSW00751 models have no internal O-ring diode for decoupling N+1 units.

Connections		
AC Main Input	DC Mains	Outputs
1 = L - wire	1 = DC +	5 = DC-ok power good relay
2 = N - wire	2 = DC +	6 = DC-ok power good relay
3 = PE - wire	3 = DC -	
	4 = DC -	

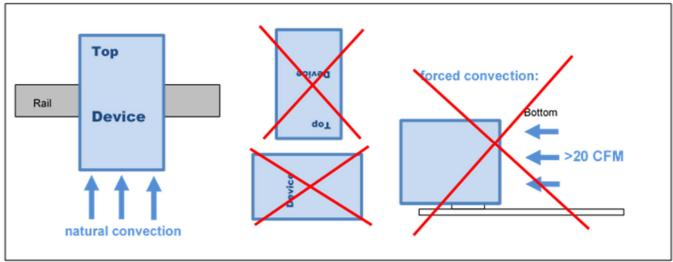
	Safety Test											
			T	Α	В	С	D	Type test and factory tests are				Ī
	Type Tes	t	60s	2500Vac	3000Vac	500Vdc	3000Vac	conducted by the manufacturer.				
	Factory 1	Гest	5s	2000Vac	2000Vac	500Vdc	2000Vac	Do not repeat the test in field.	Dielectric Stre	ngth		
	Field Tes	t	2s	2000Vac	2000Vac	500Vdc	2000Vac	Field test rules:	Input	Γ	DC-ok	
								г 0	→ B			
								N O	, ,	T		
a) Use approriate test equipment which apply the voltage with a slow ramp												
b) Connect L1 and N together, as well as all output poles							Ι^	4	ŢΡ			
	c) Use only AC test-voltages with 50/60Hz. The output voltage is floating and has							Earth	A [Output		
	no ohmic reference to ground.							Δ	4 C	O		
	 d) If testing output voltages are ≥60Vdc remain to security directives. 											
	Use only isolated screw drivers to adjust output voltages.							- 1				



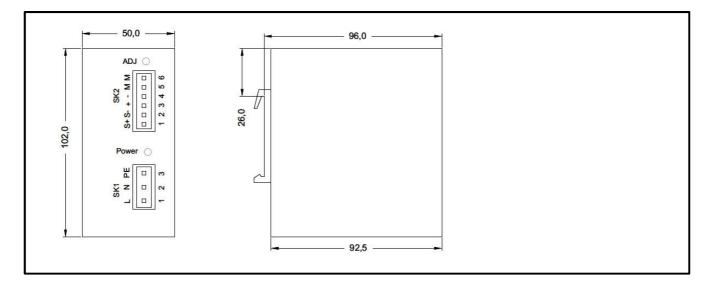
Mechanics & Installation Instruction of the HSW00751

Stable metal/aluminium housing IP20. To allow adequate convection, a free air space of 50mm (top/bottom) and 5mm (sidewalls) is required; and to active devices 15mm space from the sidewalls. Patented 35mm DIN-Rail bracket meet EN60275. It is easy to mount/dismount while snaping it onto the 35mm DIN-Rail - no tools necessary.

Other mounting direction then shown are not evaluated from our engineering team and may need a power derating or it can cause a derating of the product life time.



Mounting Instruction: recommended airflow space below and above is 50mm (2 Inch)



Ordering Codes							
Model (DIN-Rail standard)	Information	Camtec Article Number					
HSW00751.05T	5V	3041034017CA					
HSW00751.09T	9V	3041034018CA					
HSW00751.12T	12V	3041034019CA					
HSW00751.15T	15V	3041034020CA					
HSW00751.24T	24V	3041034021CA					
Output Connector **	2pole, 10 pcs per pack, lead space 5,08mm	3520037					
Input Connector **	3pole, 10 pcs per pack, lead space 7,62mm	3520038					

^{**} Note that the connectors are no part of the power supply and require separate order



Safety regulations: Please read these instructions completely before using the equipment. Keep these instructions on to hand. The device may only be operated by trained specialist staff.

Installation:

- 1) The device is designed for devices and systems that meet the standard requirements for hazardous voltages, power and fire prevention.
- 2.) Installation and service only by trained persons. The AC power must be switched off. The work is to be labeled; accidental reconnection of the system must be prevented.
- 3.) Opening the device, its modification, loosening bolts or operation outside the specified herein specification or in an unsuitable environment, has the immediate loss of warranty to follow. We disclaim any responsibility for any resulting damage to persons or things.
- 4.) Note: The device must not be operated without an upstream circuit breaker (CB). We recommend the use of B-Type 8A. It is prohibited to use the unit without PE. It may be necessary upstream device has a power switch.

Warning:

Non-compliance can result in fire and serious injury or death.

- 1. Operate the appliance without PE connection.
- 2. Before connecting the device to the AC network, make wires free of voltage and assure accidently switch on.
- 3. Allow neat and professional cabling.
- 4. Never open nor try to repair the unit. Inside are dangerous voltages that can cause electrical shock hazard.
- 5. Avoid metal pieces or other conductive material to fall into the item
- 6. Do not operate the device in damp or wet conditions
- 7. Do not operate the unit under EX-conditions