Telecom Protection Products

Section Contents	Page
Telpower compact fused disconnect switches	426
Telpower miniature fused disconnect switches	427
Fused disconnect switches for TPA fuses	
TP15914 4-Pole disconnect switch	428
TP11590-4 4-Pole disconnect switch	429
TPA & TPA-B Fuses	429
Fused disconnect switches for TPS fuses	
15800 1-Pole fused disconnect switch	
TPS Fuses	430
Fused disconnect switches	
TP158HC panel mount, rear access switch	
15100 1-Pole switch for use with TPL fuses	
TPHCS Telpower high-current switch	433
TPL Telpower 70-600A: 170Vdc fuses	434
TPN Telpower 1-600A: 170Vdc fuses	
70 Series Indicating fuses	436
15087 Fuse holders	
HLS, HLT & PCT fuse holders	437
GMT Fast acting fuses	
GMT-A Fast acting fuse	437
Telpower specialty fuses	
7 Type Fuses	438
11 Type Fuse	438
24 & WER Type non-indicating, visible link fuses	438
74 Type Fast acting fuses	438
75 Type Cylindrical fuses with leads	439
76 Type Cylindrical fuses with leads	439
80 Type visual indicating fuses	439





Scan this tag to get the latest product information for Telecom Protection Products.

TPC Current-Limiting Fuse

Telepower Compact Fused Disconnect Switches

TPC & TPCDS

Specifications Descriptions:

- TPC: Telepower compact currentlimiting fuses.

- TPCDS:

Telepower compact fused disconnect switch available in



two disconnect switch profiles in addition to a variety of terminal styles. Recommended 0.75" center-to-center product spacing.

Dimensions: See Data Sheet 5023.

Ratings:

Volts: - 80Vdc

Amps: — 3-125A (See Catalog Numbers table for details)

IR: - 100kA

Agency Information: CE, UL Recognized (investigated to UL 1801) as a disconnect switch for the interruption of load current by means of withdrawing the fuse pullout. Recognized to US and Canadian requirements under the component recognition program of Underwriters Laboratories Inc. Files E219046 and E56412.

Flammability Ratings: Fuse UL 94V0, 170°C RTI, Housing UL 94V0, 120°C RTI.

Features and Benefits

- · Highest interrupting rating (100kA) available and complete system coordination for DC circuit protection for compact footprint providing a superior protection solution for replacement of existing DC telecom circuit breakers
- AmpColor ID[™] System makes fuse replacement easy
- · Local and remote open fuse indication. Local alarm indication provided by LED on TPC fuse
- Remote alarm terminal available in three positions common to DC circuit protection devices

Typical Applications

- Telecommunications DC power circuit protection
- · Replacement of DC telecom circuit breakers
- Applications where venting of arc or molten metals and gases during opening would pose a problem to surrounding devices

Catalog	Amp	Catalog	Amp
Numbers	Range	Numbers	Rating
TPCDS-BBE-1	3-125	TPC-3	3
TPCDS-BBE-2	3-125	TPC-4	4
TPCDS-BBE-3	3-125	TPC-5	5
TPCDS-BBM-1	3-125	TPC-6	6
TPCDS-BBM-2	3-125	TPC-7	7

TPCDS-BBE-2	3-125	TPC-4	4
TPCDS-BBE-3	3-125	TPC-5	5
TPCDS-BBM-1	3-125	TPC-6	6
TPCDS-BBM-2	3-125	TPC-7	7
TPCDS-BBM-3	3-125	TPC-8	8
TPCDS-BSE-1	3-125	TPC-10	10
TPCDS-BSE-2	3-125	TPC-12	12
TPCDS-BSE-3	3-125	TPC-15	15
TPCDS-BSM-1	3-125	TPC-20	20
TPCDS-BSM-2	3-125	TPC-25	25
TPCDS-BSM-3	3-125	TPC-30	30
TPCDS-SSE-1	3-125	TPC-40	40
TPCDS-SSE-2	3-125	TPC-50	50
TPCDS-SSE-3	3-125	TPC-60	60
TPCDS-SSM-1	3-125	TPC-75	75
TPCDS-SSM-2	3-125	TPC-90	90
TPCDS-SSM-3	3-125	TPC-100	100
TPCDS-D-BC1*	3-125	TPC-125	125
TPCDS-D-BC2*	3-125		
TPCDS-D-CC1*	3-125		
TPCDS_D_SEC1*	3-125		

^{*}Not investigated to Canadian Requirements.

3-125

3-125

TPCDS-D-SEC2*

TPCDS-D-SMC1*

TPCDS-D-SMC2* 3-125

Catalog Numbers

TPCS disconnect switch

Telepower Miniature Fused Disconnect Switches

TPM & TPMDS

Specifications Description:

— TPM:

Telepower miniature current-limiting fuses.

- TPMDS:

Telepower miniature fused disconnect switch

disconnect switch. **Dimensions:** See Data Sheet 5022.

Ratings:

Volts: — 80Vdc Amps: — 3-30A IR: — 20kA

Agency Information: CE, UL Recognized (investigated to UL 1801) as a disconnect switch for the interruption of load current by means of withdrawing the fuse pullout. Recognized to US and Canadian requirements under the component recognition program of Underwriters Laboratories Inc. Files E219046 and E56412.

Flammability Ratings: Fuse UL 94V0, 170°C RTI; Switch UL 94V0, 140°C RTI.

Features and Benefits

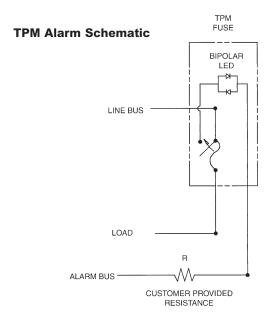
- Smallest and most versatile fused disconnect switch available allowing for assembly into 1 U (1.75"/44.5mm) panel. Easy to connect; Load: ¼" quick-connect or bolted connection with 10-32 (M5) captive nut, Line: ¼" quick-connect or screw connection with clearance hole for #10 (M5) bolt.
- AmpColor ID™ System makes fuse replacement easy
- Switch design provides for easy panel mounting by single captive 4-40 (M3) nut and panel notch integral to switch footprint.
- Complete system coordination capability with local and remote open fuse indication. Local alarm indication provided by LED on TPM fuse (maximum alarm circuit current: 20mA)

Typical Applications

- Telecommunications DC power circuit protection
- Applications with restricted space, or mounting in 1 U panels

Catalog Numbers

Catalog		Amp	
Numbers	Description	Rating	
TPM-3	Fuse	3	
TPM-4	Fuse	4	
TPM-5	Fuse	5	
TPM-6	Fuse	6	
TPM-7	Fuse	7	
TPM-8	Fuse	8	
TPM-10	Fuse	10	
TPM-12	Fuse	12	
TPM-15	Fuse	15	
TPM-20	Fuse	20	
TPM-25	Fuse	25	
TPM-30	Fuse	30	
TPMDS-E	Disconnect, English hardware	3-30	
TPMDS-M	Disconnect, Metric hardware	3-30	



NOTES:

- 1. The resistance, R, must be provided by the end-user to limit the alarm output current to a maximum of 20mA. The value, R, should be calculated using the system voltage value.
- If remote alarm functionality is not required, the END-USER CIRCUITRY must still be supplied to provide a resistive path to the return for the local alarm to properly function.
- 2. The fuse is polarized to maintain proper orientation with the switch housing. The line and load terminals are identified on the switch housing.

Fused Disconnect Switches for TPA Fuses

TP15914

Specifications Description:

Modular 4-pole disconnect switch for TPA Series fuses — 4-poles per module up to four modules ganged together.



Features open fuse indication and fuse n

indication and fuse presence indication along with fuse orientation rejection feature.

Dimensions: See Dimensions illustrations.

Ratings:

Volts: - 145Vdc

Amps: — 50A per pole

Agency Information: CE, UL Recognized as a disconnect switch for interruption of load current by means of withdrawing the fuse carrier. UL Recognized as a component for telecommunication power distribution equipment (UL category QPQYZ), UL Recognized fuses for branch circuit protection, CSA component acceptance for the system. UL Recognized, Guide JFHR2, File E56412., CSA Certified, Class 1422-30, File 53787.

Flammability Rating: UL 94V0, 140°C.

Features and Benefits

- Totally enclosed module directly connects to busbar for reduced external wiring—per pole and easy installation with front access load and line connection standard double lug load connections 8 AWG wire
- LED alarm signaling (LED current 30mA max)
- Remote alarm with alarm test probe point to allow on-site checking of alarm circuitry
- Bi-polar LED provides capability for both –48Vdc and +24Vdc applications

Typical Applications

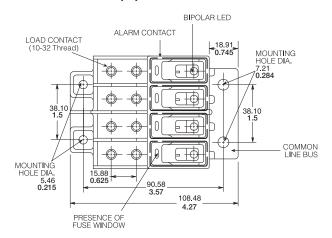
• Telecommunications DC power circuit protection

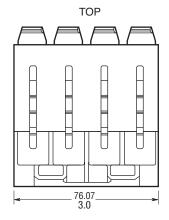
Catalog Numbers

Catalog

Numbers	Hardware
TP15914	English
TP15914-1	Metric

Dimensions mm - (in)





Accessories

Spare fuse holders: Catalog Numbers 5TPH and TPSFH-A

Protection Produc

Fused Disconnect Switches for TPA Fuses

TP15900-4

Specifications
Description: 4-pole
disconnect switch for
use with Telepower
fuses Type TPA &
TPA-B.



Dimensions: See Dimensions illustrations.

Ratings:

Volts: - 145Vdc (40A)

- 80Vdc (50A)

Amps: - 40A@145Vdc

- 50A@80Vdc

Agency Information: CE, UL Recognized File E97649 as a disconnect switch for interruption of load current by means of withdrawing the fuse carrier. UL Recognized as a component for telecommunication power distribution equipment (UL category QPQY2). UL Recognized fuses for branch circuit protection. CSA Component Acceptance for the system.

Flammability Rating: UL 94V0, 140°C.

Features and Benefits

- Ease of installation connection directly to busbar, reduces external wiring per pole. Rear accessibility for line and load terminations
- LED alarm signaling (LED current 30mA max)
- Local and remote open-fuse indication along with fuse orientation rejection feature and fuse presence indication
- Alarm test probe point, to allow on-site checking of alarm circuitry

Typical Applications

Telecommunications DC power circuit protection

Catalog Numbers

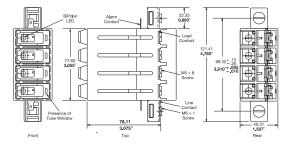
Catal	loq

Numbers Description

TP15900-4 4-Pole common disconnect switch

TP15900-41 4-Pole common disconnect switch w/ Split Alarm, Split Line

Dimensions - mm (in)



Accessories

 Spare fuse holders: Catalog Numbers 5TPH and TPSFH-AS.

Data Sheet: 5001

TPA & TPA-B

Specifications

Description: DC power distribution

indicating fuses.

Dimensions: See Dimensions illustration.

Ratings:

Volts: - 170Vdc TPA

- 65Vdc TPA-B

Amps: — 3-50A TPA

20-30A TPA-B

IR: — 100kA TPA

- 20kA TPA-B

Agency Information: CE, UL Recognized, Guide JFHR2, File E56412, CSA Certified, Class 1422-30, File 53787.

Features and Benefits

- Indication pin provides for local and remote indication when used with Bussmann TP15900-4 and TP15914 disconnect switches
- Patented "orange ring" fuse orientation features assures correct fuse position
- The UL Recognized ratings and current-limiting capability make this fuse ideal for cable protection on existing DC power distribution systems
- A unique blue label is used on all Telepower fuses to designate their DC capability

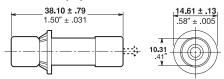
Typical Applications

· Telecommunications DC power circuit protection

Catalog Numbers (Amps)

Catalog	Amp	Catalog	Amp
Numbers	Rating	Numbers	Rating
TPA-3	3	TPA-30	30
TPA-5	5	TPA-40	40
TPA-10	10	TPA-50	50
TPA-15	15	TPA-B-20	20
TPA-20	20	TPA-B-25	25
TPA-25	25	TPA-B-30	30

Dimensions - mm (in)



Accessories

- Spare fuse holders: 5 position holder; 5TPH; 6 position holder; TPSFH-AS
- Use with fused disconnect switches TP15900-4, TP15914

Fused Disconnect Switches for TPS Fuses

15800

Specifications Description:

Fused disconnect switch for use only with the following fuses; Main: Telepower TPS 3 to 70 Amp, Alarm: Bussmann GMT-A only (page 399).
Recommend GMT-X Cover

(page 437).

Dimensions: See Dimensions illustration.

Ratings:

Volts: - 60Vdc Amps: - 3-70A SCCR: - 100kA

Agency Information: CE, UL Recognized, Guide QPQY2,

File E97649.

Flammability Rating: UL 94V0, 150°C.

Features and Benefits

- Alarm output with wire wrap terminal or connection to 0.063" thick common alarm bus
- · Spare alarm and power fuse compartment
- Mounting hardware included

Typical Applications:

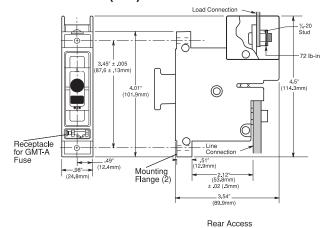
• Telecommunications DC power circuit protection

Catalog Numbers

Catalo	a

Numbers	Access Panel Mounting
15800-R-200	Rear
15800-F-200	Front

Dimensions - in (mm)



Accessories

Data Sheet: 5002

 Spare fuse holders: Catalog Numbers TPSFH-AS (TPS fuses) and TPSFH-T (GMT fuses).

TPS

Specifications Description: DC power distribution non-indicating fuses

specifically designed to meet the unique needs



of DC power distribution systems. For use with Bussmann fused disconnect switch 15800.

Dimensions: See Dimensions illustration.

Ratings:

Volts: — 170Vdc Amps: — 1-70A IR: — 100kA

Agency Information: CE, UL Recognized, Guide JFHR2, File E56412.

Features/Benefits

- The UL Recognized ratings and current-limiting capability make this fuse ideal for cable protection on existing DC power distribution systems
- A unique blue label is used on all Telepower fuses to designate their DC capability
- · Printed circuit board variations available

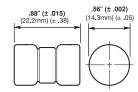
Typical Applications

- · Telecommunications DC power circuit protection
- · Applications requiring printed circuit board mounting

Catalog Numbers (Amps)

TPS-1	TPS-6L	TPS-30	TPS-50V
TPS-1L	TPS-10	TPS-30L	TPS-60
TPS-2	TPS-10L	TPS-35	TPS-60L
TPS-2L	TPS-15	TPS-35L	TPS-70
TPS-3	TPS-15L	TPS-40	TPS-70L
TPS-3L	TPS-20	TPS-40L	TPS-70LB
TPS-5	TPS-20L	TPS-40V	
TPS-5L	TPS-25	TPS-50	
TPS-6	TPS-25L	TPS-50L	

Dimensions - in (mm)



Accessories

• Spare fuse holder: TPSFH-AS, see page 510.

Protection Produ

Fused Disconnect Switches

TP158HC

Specifications

Description: Panel mount, rear access high amp version of Bussmann 15800 series fused disconnect switch for use only with the following fuses; Main: Telepower TPL-B 70-250 Amps, Alarm: Bussmann GMT-A.

Dimensions: See Data Sheet

5021.

Ratings:

Volts: — 80Vdc Amps: — 70-250A SCCR: — 100kA

Agency Information: UL Recognized (investigated to UL 1801) as a disconnect switch for the interruption of load current by means of withdrawing the fuse pullout. Guide QPQY2, File E97649.

Flammability Rating: UL 94V0, 150°C.



- Similar profile, mounting method, and backplane configuration as 15800 Series. The TP158HC can be installed into existing 15800 Series panels using the space of two 15800 disconnects
- Innovative new fuse pullout design eliminates need for tools to replace the Telepower type TPL-B fuse
- Alarm output with wire wrap terminal or connection to 0.063 inch (1.6mm) thick common alarm bus
- Hardware included: Load: washer, split lockwasher, and
 16 18 nut (metric-M8 x 1.25)

Typical Applications:

• Telecommunications DC power circuit protection

Catalog Numbers

Catalog

Numbers	Hardware
TP158HC	English
TP158HC-M	Metric

Accessories

 Spare fuse holders: TPSFH-LB (TPL-B fuses) and TPSFH-T (GMT fuses).

Application Notes

- The line connection uses a ¼-20 bolt (metric M6X1) that threads into the line terminal. The line terminal is designed with a float of ±0.02" (±0.50mm) to allow for variation in the distance between the TP158HC mounting flange and the line busbar (see Dimensions). Equipment should be designed to eliminate any relative movement between the TP158HC mounting flange and the line busbar.
- The alarm circuit is not intended for precharging of capacitive circuits. Alarm circuit current 1A maximum.



Easy Fuse Replacement





Fused Disconnect Switches

15100

Specifications

Description: Fused

disconnect system for use with Telepower fuses Type TPL.

Dimensions: See Dimensions

illustrations. **Ratings:**

Volts: - 60Vdc Amps: - 70-800A SCCR: - 100kA

Agency Information: CE, UL Recognized, Guide QPQY2,

File E97649.

Features and Benefits

- Single-pole fusible disconnect switch for primary DC power distribution
- Robust housing and terminal construction for demanding applications
- · Panel mounting
- · Easily connected to line or load bus

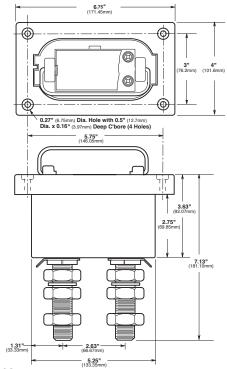
Typical Applications

• Telecommunications DC power circuit protection

Catalog Numbers

Catalog Numbers	For Use With TPL Series Fuses
15100-401	70-400A
15100-601	300-800A

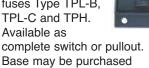
Dimensions - in (mm)



Telpower High-current Switch

TPHCS

Specifications
Description: High
current switch for
use with Telepower
fuses Type TPL-B,
TPL-C and TPH.
Available as





TPHCS800-MAV (shown)

Dimensions: See Dimensions illustrations.

Construction:

Ratings:

separately.

Volts: - 80Vdc Amps: - 70-800A SCCR: - 100kA

Agency Information: UL Recognized (investigated to UL 1801) as a disconnect switch for the interruption of load current by means of withdrawing the fuse carrier. UL Recognized to meet the requirements for Canadian Standards.

Features and Benefits

- Innovative design eliminates need for tools to replace the Telepower™ Type TPL-B, TPL-C or TPH fuse
- Easy to install-captive fasteners allow for direct busbar mounting (bolts not included). Standard ¼" male quickconnect terminal for effortless remote alarm connection.
- Optional new electronic alarm eliminates need for parallel indicating fuses while providing local and remote openfuse indications (maximum remote alarm current: 20mA); Bipolar alarm: designed for both Central Office and Radio applications, Local LED alarm indication for ease-of-viewing.
- Fuse presence window allows for easy viewing of installed fuse amp rating

Typical Applications

- Telecommunications DC power circuit protection
- Compact design is ideal for today's high power, high-density cabinets

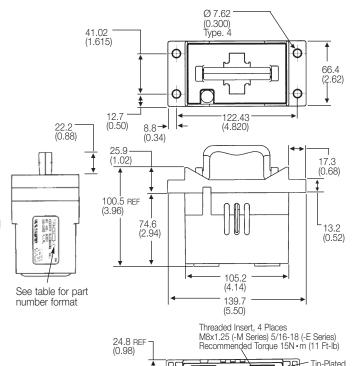
Catalog Numbers – Switches (Pullout and Base)

Catalog	Hardware/	Fuse	Amp
Numbers	Option	Series	Rating
TPHCS250-M	Metric	TPL-B	70-250
TPHCS250-E	English	TPL-B	70-250
TPHCS250-ML	Metric, LED	TPL-B	70-250
TPHCS250-EL	English, LED	TPL-B	70-250
TPHCS250-MAV	Metric, Alarm	TPL-B	70-250
TPHCS250-EAV	English, Alarm	TPL-B	70-250
TPHCS800-M	Metric	TPL-C or TPH	300-800
TPHCS800-E	English	TPL-C or TPH	300-800
TPHCS800-ML	Metric, LED	TPL-C or TPH	300-800
TPHCS800-EL	English, LED	TPL-C or TPH	300-800
TPHCS800-MAV	Metric, Alarm	TPL-C or TPH	300-800
TPHCS800-EAV	English, Alarm	TPL-C or TPH	300-800

Catalog Numbers - Components

Catalog	Description	Fuse	Amp
Numbers	Rating/Hardware/Option	Series	Rating
TPHCS250-P	Pullout only – 250A	TPL-B	70-250
TPHCS800-P	Pullout only – 800A	TPL-C or TPH	300-800
TPHCS-B-M	Base only, Metric	_	800 Max
TPHCS-B-E	Base only, English	_	800 Max
TPHCS-B-ML	Base only, Metric, LED	_	800 Max
TPHCS-B-EL	Base only, English, LED	_	800 Max
TPHCS-B-MAV	Base only, Metric, Alarm	_	800 Max
TPHCS-B-EAV	Base only, English, Alarm	_	800 Max

Dimensions - mm (in)



NOTES:

 TPHCS250 and TPHCS800 pullouts and bases are the same with exception to the type of fuse, TPL-B, TPL-C or TPH the pullout will carry.
 Plastic rated UL 94V0, 140°C RTI.

(2.420)

(0.660)

39.2 REF (1.54)

Data Sheet: 5020

Copper

Telpower 70-600A: 170Vdc Fuses

TPL

Specifications

Description: DC power distribution fuses for use with Telepower 15100, 15200, TP158HC and TPHCS disconnect systems. For replacement of Bussmann UBO fuses a TPL-TA adapter kit is necessary.

Dimensions: See Dimensions

illustrations.

Ratings:

Volts: — 170Vdc Amps: — 70-800A IR: — 100kA

Agency Information: CE, UL Recognized Guide JFHR2, File E56412 Bellcore.

Features and Benefits

- Current-limiting capability designed for DC power distribution systems
- Recognized branch circuit protection
- · Complete system coordination capability
- Energy savings with low watts loss, low operating temperatures, and minimum l²t levels

Typical Applications

· Telecommunications power circuit protection

Catalog Numbers

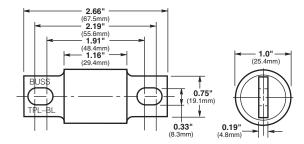
Catalog Numbers	Amp Rating
TPL-BA	70
TPL-BB	80
TPL-BC	90
TPL-BD	100
TPL-BE	125
TPL-BF	150
TPL-BG	175
TPL-BH	200
TPL-BK	225
TPL-BL	250
TPL-CN	300
TPL-CO	350
TPL-CR	400
TPL-CU	450
TPL-CV	500
TPL-CZ	600
TPL-CZH	800

Accessories

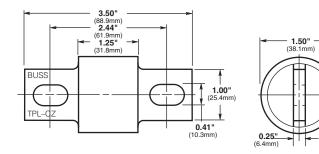
Data Sheet: 5005

 Spare fuse holders: TPSFH-LB (for TPL-B fuses) TPSFH-LC (for TPL-C fuses)

Dimensions - in (mm)



TPL-BA, TPL-BD, TPL-BF, TPL-BH, TPL-BK, and TPL-BL



TPL-CN, TPL-CR, TPL-CV and TPL-CZ

Telpower 1-600A, 170Vdc Fuses

TPN

Specifications Description: Currentlimiting DC power distribution fuses. The TPN fuse series is dimensionally similar to Class R fuses making it easy to use standard

Class R fuse blocks.



Dimensions: See Dimensions illustrations.

Ratings:

Volts: — 170Vdc Amps: — 1-600A IR: — 100kA

Agency Information: UL Recognized, Guide JFHR2, File E56412.

Features/Benefits

- Current-limiting capability designed for DC power distribution systems
- · Recognized branch circuit protection
- · Complete system coordination capability
- Energy savings with low watts loss, low operating temperatures, and minimum I²t levels

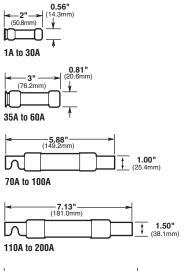
Typical Applications

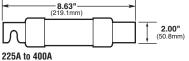
Telecommunications power circuit protection

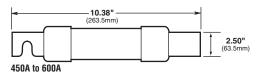
Catalog Numbers (Amps)

TPN-1	TPN-45	TPN-200
TPN-3	TPN-50	TPN-225
TPN-5	TPN-60	TPN-250
TPN-6	TPN-70	TPN-300
TPN-10	TPN-80	TPN-350
TPN-15	TPN-90	TPN-400
TPN-20	TPN-100	TPN-450
TPN-25	TPN-110	TPN-500
TPN-30	TPN-125	TPN-600
TPN-35	TPN-150	
TPN-40	TPN-175	

Dimensions - in (mm)







Accessories

 Spare fuse holders:TPSFH-N30 (for TPN 1-30) TPSFH-N60 (for TPN 35-60)

Recommended Class R Fuse Blocks

		Catalog
Amps	Poles	Number
1-30	1	R25030-1CR
1-30	2	R25030-2CR
1-30	3	R25030-3CR
35-60	1	R25060-1CR
35-60	2	R25060-2CR
35-60	3	R25060-3CR
70-100	1	R25100-1CR
70-100	2	R25100-2CR
70-100	3	R25100-3CR
110-200	1	R25200-1CR
110-200	3	R25200-3CR
225-400	1	R25400-1CR
225-400	3	R25400-3CR
450-600	1	R25600-1CR
450-600	3	R25600-3CR

Indicating Fuses and Holders

Lucent

70 Series Fuses

Specifications

Description: Indicating type fuse.

Ratings:

Volts: - 125Vac/300Vdc

Amps: - 1/0-10A

IR: - 1kA @ 300Vdc

Agency Information: CE, UL Recognized, Guide JDYX2, File E19180 Bellcore.



Catalog	Amp	Color	Comcode	Code/
Numbers	Rating	Code	Ref. No.	List No.
70P-1/10A*	1/10	Gray/Wh	100203413	KS23751-L10
70R-15/A*	15/100	Red/Wh	101384550	KS23751-L11
70E-18/100A*	18/100	Yellow	100203363	KS23751-L5
70X-%A	2∕10	Black	_	
70F-¼A*	1/4	Violet	100203371	KS23751-L6
70K-¼A*	1/4	Violet/Wh	100203405	KS23751-L9
70G-½A*	1/2	Red	100203389	KS23751-L7
70H-¾A*	3/4	Brown	100203397	KS23751-L8
70I-1A	1	Pink	_	
70A-1½A*†	1½	White	100203322	KS23751-L1
70B-2A*	2	Orange	100203330	KS23751-L2
70C-3A*	3	Blue	100203348	KS23751-L3
70J-3½A	3½	Black/Wh	_	
70D-5A*	5	Grn/Blk	100203355	KS23751-L4
70L-6A	6	Grn/Wh	_	
70M-8A	8	Brown/Wh	_	_
70N-10A	10	Violet/Yel	_	_
GKB-10A	10	Violet/Yel	_	_
72A Plastic (CaseDummy	_	100203421	
72B Blister F	PackDummy	_	103757977	_

^{*}Product designed to comply with Bellcore Technical Reference TR-TSY-000799 Issue 1, December 1988.



Specifications

Description: Fuse holder for 70 Series fuses.

Ratings:

Volts: - 300Vdc Amps: - 12A

Agency Information: CE, UL Recognized, Guide IZLT2, File

E14853.

Flammability Rating: UL 94V0.

Features and Benefits

- Panel mount fuse holder for 70 Type fuses supplied with two screws
- · Remote alarm capability

Typical Applications

Telecommunications DC power circuit protection

Catalog Number — 15087

Accessories

Description: Optional color code eyelets used with fuse holder to indicate fuse amp rating.

Eyelet Catalog Numbers

Catalog Numbers	Amp Indication	Color Code
1A1706-01	¹⁸ /100	Yellow
1A1706-02	2/10	Black
1A1706-03	1/4	Violet
1A1706-04	1/4	Violet/White
1A1706-05	1/2	Red
1A1706-06	3/4	Brown
1A1706-07	1	Pink
1A1706-08	1½	White
1A1706-09	2	Orange
1A1706-10	3	Blue
1A1706-11	5	Green/Black
1A1706-12	6	Green/White
1A1706-13	8	Brown/White
1A1706-14	10	Violet/Yellow
1A1706-15	1/10	Gray/White
1A1706-16	3½	Black/White
1A1706-17	15/100	Red/White

Data Sheet: 5007 Data Sheet: 5007

[†]No longer UL Recognized.

Indicating Fuses and Holders

HLS, HLT, PCT

Specifications

Description: Fuse holders for GMT Type indicating fuses.

Poles: 01 to 25.

Ratings:

Volts: - 60Vdc/125Vac

Agency Information: CE, UL Recognized,

Guide IZLT2, File E14853, 15A (60Vdc).

Flammability Rating:

UL 94V0.

Features and Benefits

- Multiple configurations provide application flexibility
- · Compact size saves space





GMT - Dummy

GMT - A (Alarm

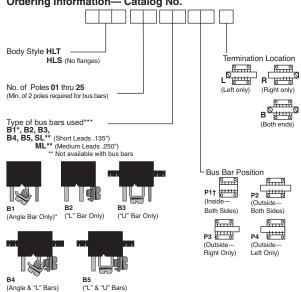
Typical Applications

• Telecommunications DC power circuit protection

Catalog Numbers

Catalog Numbers	Poles
PCT	1
HLS	See Build-A-Code
HLT	See Build-A-Code

Multiple Fuse holders with bus bars Ordering Information— Catalog No.



^{*}Angle Bar mounts on common or center terminals only.

Data Sheet: 5010

GMT

Specifications

Description: Fast-acting fuses for use in HLT, HLS, and PCT fuse holders.

Ratings:

Volts: - 60Vdc/125Vac

Amps: - 15A

IR: - 450A@60Vdc - 300A@125Vac

Agency Information: CE, UL Recognized, Guide JFHR2,

File E56412.

Flammability Rating: UL 94V0.

Features and Benefits

- · Local and remote indication capability
- · Color coded for easy amp rating identification

Typical Applications

Telecommunications DC power circuit protection

Catalog Numbers

Catalog Numbers	Color Code	Catalog Numbers	Color Code
GMT-18/100A	Yellow	GMT-3-½A	White/Blue
GMT-¼A	Violet	GMT-4A	White/Brown
GMT-%A	Green/Gray	GMT-5A	Green
GMT-½A	Red	GMT-7-½A	Black/White
GMT-65/100A	Black	GMT-10A	Red/White
GMT-%A	Brown	GMT-12A	Yellow/Green
GMT-1A	Gray	GMT-15A	Red/Blue
GMT-1-1/4A	White	GMT-Dummy	Gray Body
GMT-1-½A	White/Yellow	GMT-X	Clear Cover
GMT-2A	Orange	GMT-Y	Clear Cover
GMT-3A	Blue		

Some GMT sizes may be sold in bulk pack only.

Accessories

Spare fuse holder: Catalog Number TPSFH-T

GMT-A

Specifications

Description: Fast-acting fuse designed specifically for use in the Telepower series 15800 fused disconnect switch (page 430).

Agency Information: The GMT-A has the same ratings and agency approvals as the standard GMT fuses as shown above.

Catalog Numbers

Catalog Number GMT-A Color Code Yellow

Data Sheet: 5008

Courtesy of Steven Engineering, Inc. - (800) 258-9200 - sales@steveneng.com - www.stevenengineering.com

^{**}SL Version is not available with bus bars.

[†]Minimum of 4 Poles Required.
***.38 max. leads if not specified.

Telpower Specialty Fuses

7 Type

Specifications



wall type main distribution frames and central battery

substations.

Dimensions: See Catalog Numbers table and Dimensions

illustration. Ratings: Amps: - 7A

Agency Information: CE

Catalog Numbers

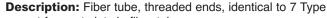
Catalog	Amp	Lucent Comcod	e Dimension
Numbers	Rating	Ref. No.	A Length (in)
7A-7	7	100863737	4.562
7T-7	7	100202753	4.828

Dimensions - in



11 Type

Specifications



except for vent slots in fiber tube.

Dimensions: See Dimensions illustration.

Ratings: Amps: - 7A

Agency Information: CE

Catalog Number

Catalog	Amp	Lucent Comcode
Number	Rating	Ref. No.
11C-7	7	100863745

Dimensions - in



24 and WER Type

Specifications

Description: Flat, non-indicating visible link element mounted on 1 inch centers using either No. 6 or No. 10 screws.

Dimensions: See Dimensions illustration.

Ratings:

Volts: -32Vdc ($\frac{1}{4}$, 1, 3 $\frac{1}{2}$, 8, 10A) - 60Vdc (½, ¾, 1 ½, 2, 3, 4, 5A)

Amps: - 1/4-10A

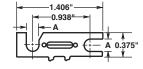
Agency Information: CE, UL Recognized File E56412.

Catalog Numbers

,	9				
Catalog	Amp	DC	Color	Lucent Comcode	A Length
Numbers	Rating	Volts	Code	Ref. No.	Inches
WER-1/4	1/4	32	_	_	_
24E-½*	1/2	60	Red	100202894	0.20
24D-¾*	3/4	60	Black	100202886	0.15
WER-1	1	32	_	_	_
24G-1-1/3*	1 1/3	60	White	100202910	0.20
24C-2*	2	60	Orange	100202878	0.20
24B-3*	3	60	Blue	100202852	0.15
WER-3-1/2	3 ½	32	_	_	_
24B-4*	4	60	Yellow	100202860	0.15
24F-5*	5	60	Green	100202902	0.15
WER-8	8	32	_	_	_
WER-10	10	32	_	_	_

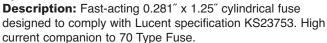
*Designed to comply with Bellcore Technical Reference TR-TSY-000799 Issue 1, Dec. 1988.

Dimensions - in



74 Type

Specifications



Dimensions: See Dimensions illustration.

Ratings:

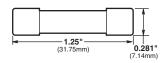
Volts: - 60Vdc Amps: - 1 1/4-20A

Agency Information: CE, UL Recognized File E19180.

Catalog Numbers

Catalog	Amp	Lucent Comcode	Code/
Numbers	Rating	Ref. No.	List No.
74A-1-¼	1 1/4	102630290	KS23753-L1
74G-2	2	103064952	KS23753-L7
74B-3	3	102630308	KS23753-L2
74H-4	4	103264669	KS23753-L8
74C-5	5	102630316	KS23753-L3
74J-7-½	7 ½	103228425	KS23753-L9
74D-10	10	102630324	KS23753-L4
74E-15	15	102630332	KS23753-L5
74F-20	20	102630340	KS23753-L6

Dimensions - in (mm)



Telpower Specialty Fuses

75 Type

Specifications

Description: Cylindrical with leads, designed to provide protection against currents resulting from the application of foreign voltages.

Application for data sets and telephones. **Dimensions:** See Dimensions illustration.

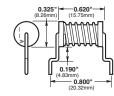
Ratings:

Volts: - 135Vac/220Vdc (440Vdc@0.007A)

Amps: - 0.007-0.230A **Agency Information: CE**

Catalog Numbers

Catalog Numbers	Amp Rating	Lucent Comcode Ref. No.	Code/ List No.
75C	0.007	103260816	KS23825-L3
75F	0.063	104172861	KS23825-L6
75B	0.115	102732112	KS23825-L2
75D	0.129	104013180	KS23825-L4
75A	0.200	102660008	KS23825-L1



76 Type

Specifications

Description: Cylindrical with leads, designed to provide protection against currents resulting from the application of foreign voltages. Application for data sets and telephones.

Dimensions: See Dimensions illustration.

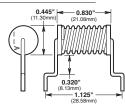
Ratings:

Volts: - 135Vac/440Vdc Amps: - 0.012-0.412A **Agency Information: CE**

Catalog Numbers

Catalog Numbers	Amp Rating	Lucent Comcode Ref. No.	Code/ List No.	
76D	0.012	103798245	KS23825-L10	
76B	0.191	102965688	KS23825-L8	
76A	0.231	102810181	KS23825-L7	
76C	0.412	103656625	KS23825-L9	

Dimensions - in (mm)



80 Type

Specifications

Description: A fuse designed for high reliability applications where high ambient temperatures, low circuit voltages, low power dissipation and low contact resistance are prime considerations. The 80 Type is a visual indicating fuse with remote electrical alarm capability. UL Recognized, Guide JDYX2, File E19180.

Dimensions: See Dimensions illustrations.

Ratings:

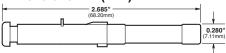
Volts: - 160Vdc Amps: - 1/2-5A

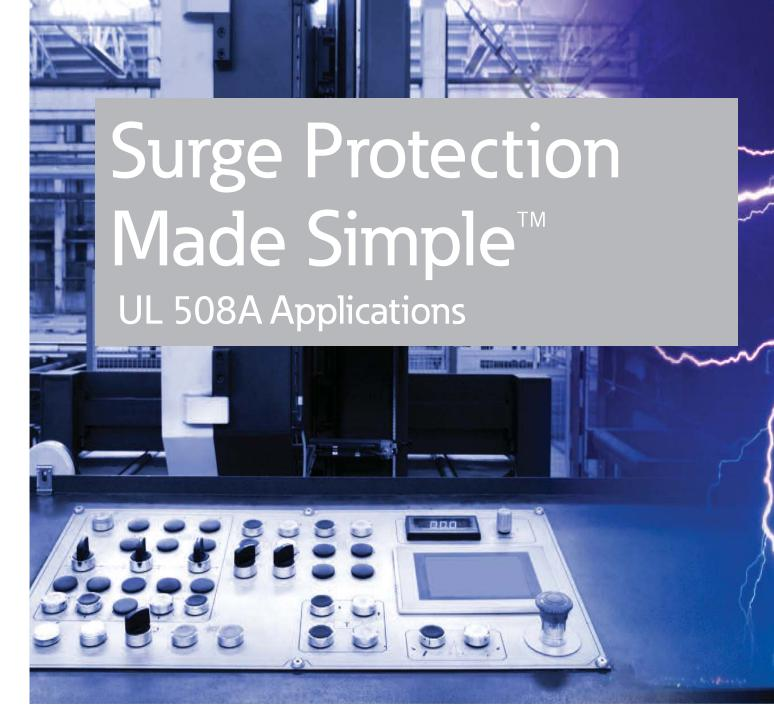
Agency Information: CE, UL Recognized File E19180.

Catalog Numbers

Catalog Numbers	Amp Rating	Color Code	Lucent Comcode Ref. No.	Code/ List No.
80G-½	1/2	Red	103839916	KS23824-L6
80M-1-1/3	11/4	White	408078657	KS23824-L8
80B-2	2	Orange	103752150	KS23824-L2
80C-3	3	Blue	103752168	KS23824-L3
80D-5	5	Green	103800637	KS23824-L4

Dimensions - in (mm)







Bussmann
by FATON

Comprehensive UL 1449 3rd Edition recognized surge protection solutions for North American applications.